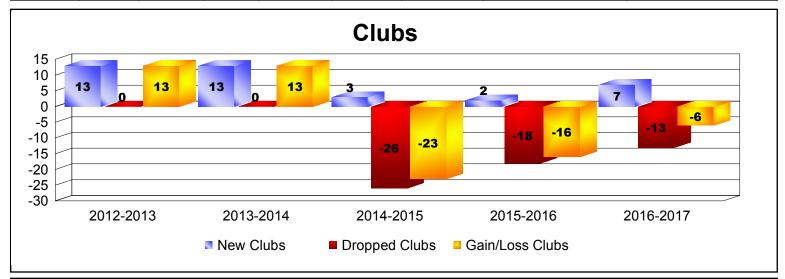
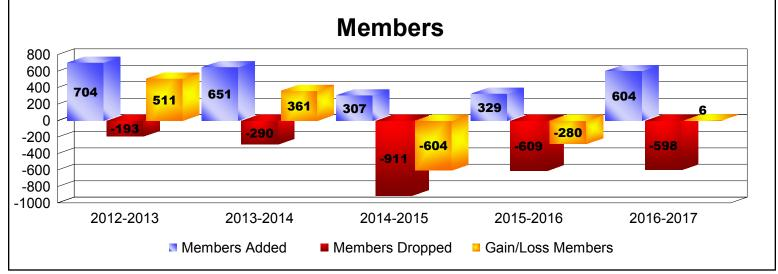
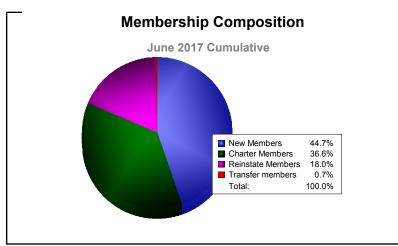
District 404 A2

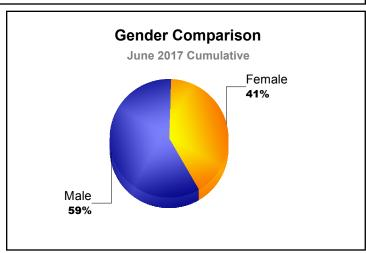
As of June 2017 Cumulative

Year	New Clubs	Dropped Clubs	Gain/ Loss Clubs	New Members	Charter Members	Reinstate Members	Transfer Members	Total Member Added	Total Members Dropped	Gain/ Loss Members
2012-2013	13	0	13	390	286	24	4	704	-193	511
2013-2014	13	0	13	346	293	8	4	651	-290	361
2014-2015	3	-26	-23	207	92	1	7	307	-911	-604
2015-2016	2	-18	-16	155	109	62	3	329	-609	-280
2016-2017	7	-13	-6	270	221	109	4	604	-598	6
Average	8	-11	-4	274	200	41	4	519	-520	-1









MBR0065 Page 1 of 1 7/21/2017 12:51:35PM